| | | Invo | oice | | | | | | |
|---|---------------------------------------|--------------------------------|-------------------------|-----------------------|------------------------|-------------------------|------------------|--|--|
| | | Kissimn | nee Charter A | cademy | | _ | | | |
| | | FEFP | Semi-Monthly Pay | ment | | | | | |
| Informational Purposes Only: | | | | _ | | | | | |
| | 1# - # 11 ETE . | 786.43 | | | Total Payments | | | | |
| | Total # of UFTE: Total Funding: | | | | Payment Number | | | | |
| | dministrative Fee: | \$ 5,152,375.35 (40,947.50) | 0.79% | | Cost Center | : V0000103903 | | | |
| | Year Adjustments: | | 0.7970 | | | : 2018 Payment 18 of 24 | | | |
| | • | | | | | : \$ 214,054.23 | | | |
| Projected Annual Amor | unt Due to School: | \$ 5,109,102.73 | | | Invoice Amount | \$ 214,034.23 | | | |
| | | | | | | | | | |
| | | Dollind | Duciestad | Deservente | 100% | | Deciseted | | |
| ID | | Rolling Revenue | Projected Bi-Monthly | Payments Made To | Adjusted Bi-Monthly | Project | Projected vs. | | |
| | | Projection | Payment | Date | Payment | , | Actual | | |
| State & Local Funding: | | | | | | | | | |
| - | | | | | | | | | |
| 1. Base Funding | \$ 3,492,085.00 | | | | | | | | |
| 5. Discretionary Millage | 177,282.00 | | | | | | | | |
| 11. Discretionary Local Effort | 205,402.00 | | | | | | | | |
| 12. Proration to Funds Available | - | | | | | | | | |
| 21. Prior Year Funding Adjustment | (2,325.12) | | | | | | | | |
| 22. Prior Year Audit Adjustment | - | | | | | | | | |
| 1a. Subtotal | > | \$ 3,872,443.88 | \$ 161,351.83 | \$ 2,730,773.39 | \$ 163,095.78 | 1000004 | 1,743.96 | | |
| 1b. Additional Funding | | - | - | - | - | 1363894 | 0.00 | | |
| 1c. Virtual Education Contribution | | - | - | - | - | 1350704 | 0.00 | | |
| 2. ESE Guaranteed Allocation: | | 71,709.00 | 2,987.88 | 52,311.53 | 2,771.07 | 1632104 | (216.81) | | |
| 4. Supplemental Academic Instruction: | | 171,967.00 | 7,165.29 | 120,317.55 | 7,378.49 | 1700004 | 213.20 | | |
| Digital Classroom Allocation Safe School | | 18,185.00 13,075.00 | 757.71 544.79 | 10,671.24 9,293.02 | 1,073.39 540.28 | 1350204 1514504 | 315.69 (4.51) | | |
| Sale School Instructional Materials (UFTE) | | 69,634.00 | 2,901.42 | 9,293.02 51,249.00 | 2,626.43 | 1052?04 | (4.51) | | |
| 13. Discretionary Lottery (WFTE) | | 1,378.00 | 57.42 | 4,885.65 | (501.09) | 1640104 | (558.51) | | |
| 14. Classroom Size Reduction Act: | | 885,302.00 | 36,887.58 | 623,730.27 | 37,367.39 | 1510504 | 479.81 | | |
| 15. Student Transportation: | | - | - | - | - | 1078004 | 0.00 | | |
| 16. Federally Connected Student Supplement: | | _ | - | - | _ | XXXXXXX | 0.00 | | |
| 17. Florida Teachers Classroom Supply Assistan | ce Program: | 12,196.35 | - | 12,845.21 | (92.69) | 1350104 | (92.69) | | |
| 18. Reading Allocation: | č | 34,160.00 | 1,423.33 | 23,417.87 | 1,534.59 | 1800004 | 111.26 | | |
| 19. Food Service Allocation | | - | - | - | - | 4100004 | 0.00 | | |
| 20. Administration Fee: | | (40,947.50) | (1,706.15) | (28,771.62) | (1,739.41) | 1030004 | (33.27) | | |
| Projected Annual Amount Due to School | | \$ 5,109,102.73 | \$ 212,371.10 | \$ 3,610,723.11 | \$ 214,054.2312 | | | | |

FTE Survey: Based on FTE Survey 2

FEFP Revenues: Based on 2017-18 3rd FEFP Calculation. Adjustments for the 2016-2017 FEFP Final Calculation and 2014-15 FTE Audit have been integrated as an adjustment above and will be prorated over the remaining payments for this year.

| | Based on the 2018 | Third Calculation | | |
|------------------------------------|-------------------------|-----------------------------|--------------|--------------------|
| | | | | |
| FEFP State and Local Funding | | | | |
| Base Student Allocation: | \$4,203.95 | District Cost Differential: | 0.9 | 839 |
| Full-Time Equivalent (FTE) Survey | \$2.00 | Program | Weighted FTE | Base Funding |
| | | | - | - |
| Program | Number of UFTE | Cost Factor | (2) x (3) | (WFTE x BSA x DCD) |
| (1) | (2) | (3) | (4) | (5) |
| 101 Basic K-3 | 201.95 12.74 | 1.107 1.107 | 223.5587 \$ | 924,6 |
| 111 Basic K-3 with ESE Services | | | 14.1032 \$ | 58,3 |
| 102 Basic 4-8 | 385.61 42.46 | 1.000 | 385.6100 \$ | 1,594,9 |
| 112 Basic 4-8 with ESE Services | | 1.000 | 42.4600 \$ | 175,6 |
| 103 Basic 9-12 | 0.00 | 1.001 | 0.0000 \$ | - |
| 113 Basic 9-12 with ESE Services | 0.00 | 1.001 | 0.0000 \$ | - |
| 254 ESE Level 4 (Grade Level PK-3) | 0.00 | 3.619 | 0.0000 \$ | - |
| 254 ESE Level 4 (Grade Level 4-8) | 0.00 | 3.619 | 0.0000 \$ | - |
| 254 ESE Level 4 (Grade Level 9-12) | 0.00 | 3.619 | 0.0000 \$ | - |
| 255 ESE Level 5 (Grade Level PK-3) | 1.02 | 5.526 | 5.6365 \$ | 23,3 |
| 255 ESE Level 5 (Grade Level 4-8) | 0.00 | 5.526 | 0.0000 \$ | - |
| 255 ESE Level 5 (Grade Level 9-12) | 0.00 | 5.526 | 0.0000 \$ | |
| 130 ESOL (Grade Level PK-3) | 77.80 | 1.212 | 94.2936 \$ | 390,0 |
| 130 ESOL (Grade Level 4-8) | 64.85 | 1.212 | 78.5982 \$ | 325,1 |
| 130 ESOL (Grade Level 9-12) | 0.00 | 1.212 | 0.0000 \$ | - |
| 300 Career Education (Grades 9-12) | 0.00 | 1.001 | 0.0000 \$ | - |
| Totals | 786.43 | | 844.2602 \$ | 3,492,0 |
| | Refer to Notes at Botto | | | |

| 1b. Additional FTE (a) | BSA | | DCD | | WFTE | (WFTE x BSA x DCD) | |
|-------------------------------------|----------------|---|------------|--------|--------|--------------------|-----------|
| Advanced Placement | \$4,203.95 | х | 0.9839 | х | 0.00 | \$ | - |
| International Baccalaureate | \$4,203.95 | х | 0.9839 | x | 0.00 | \$ | - |
| Advanced International Certificate | \$4,203.95 | х | 0.9839 | х | 0.00 | \$ | - |
| Industry Certified Career Education | \$4,203.95 | х | 0.9839 | х | 0.00 | \$ | - |
| Early High School Graduation | \$4,203.95 | х | 0.9839 | х | 0.00 | \$ | - |
| Small District ESE Supplement | \$4,203.95 | х | 0.9839 | х | 0.00 | \$ | - |
| | | | Additional | | 0.00 | \$ | - |
| | | | Total | | 844.26 | \$ | 3,492,085 |
| | | | | Per | | | |
| 1c. Virtual Education Contribution: | UFTE | | | UFTE | | | |
| Tot | al <u>0.00</u> | | Х | 210.95 | = | \$ | - |

| | | | Matrix | e | Guarantee Per | |
|--|-------|-------------|--------|------|-----------------|--------------|
| ESE Guaranteed Allocation: | UFTE | Grade Level | Level | | Student | |
| | 11.68 | РК-3 | 251 | \$ | 982 | \$ 11,470 |
| Additional Funding from the FCF Comparison | 0.00 | РК-3 | 252 | \$ | 3,170 | \$ - |
| Additional Funding from the ESE Guaranteed | 1.06 | РК-3 | 253 | \$ | 6,470 | \$ 6,858 |
| Allocation. Enter the FTE from 111,112 and 113 | 39.43 | 4-8 | 251 | \$ | 1,101 | \$ 43,412 |
| by grade and matrix level. Students who do not have a matrix level should be considered 251. | 3.03 | 4-8 | 252 | \$ | 3,290 | \$ 9,969 |
| This total should equal all FTE from programs | 0.00 | 4-8 | 253 | \$ | 6,589 | \$ - |
| 111, 112 and 113 above. | 0.00 | 9-12 | 251 | \$ | 784 | \$ - |
| | 0.00 | 9-12 | 252 | \$ | 2,972 | \$ - |
| | 0.00 | 9-12 | 253 | \$ | 6,272 | \$ - |
| Total FTE with ESE Services | 55.20 | | | Tota | I ESE Guarantee | \$ 71,709 |

| UFTE share. | Charter School UFTE: | 786.43 | ÷ | District's Total UFTE: | 66,462.77 |
|-----------------------------------|---|------------------------------------|-----------------|--|-----------------------------|
| | | | _ | = | 1.1833% |
| e school's We | ighted ETE (WETE) total compute | nd in Section 1 cell F3 | 8 ahove hv | the district's total WETE to a | htain school's |
| | ighted FTE (WFTE) total compute | • | 8 above by | | |
| Divide school's We WFTE share. | ighted FTE (WFTE) total compute Charter School WFTE: | ed in Section 1, cell E3 844.26 | 8 above by ÷ | the district's total WFTE to o District's Total WFTE: | btain school's 72,600.60 |

| | | | (1.) | 44 500 070 | | 4 40000 | <u>,</u> | 474.007 |
|-----|---|------------------------|-----------|--------------------------------|---------|----------------------|----------|-----------|
| | Supplemental Academic Instruction (UFTE share) Discretionary Millage Compression Allocation | | (b) | 14,532,870 | x | 1.1833% | Ş | 171,967 |
| 5. | .748 Mills (UFTE share) | | (b) | 14,982,038 | x | 1.1833% | Ś | 177,282 |
| 6. | Digital Classrooms Allocation (UFTE share) | | (b)(d) | 1,536,773 | x | 1.1833% | | 18,185 |
| | Safe Schools Allocation (UFTE share) | | (b) | 1,104,951 | x | 1.1833% | | 13,075 |
| 8. | Instructional Materials Allocation (UFTE share) | | (b) | 5,884,765 | х | 1.1833% | \$ | 69,634 |
| 8c. | Dual Enrollment Instructional Materials Allocation | | (e) | 0 | x | 1.1833% | \$ | - |
| | ESE Applications Allocation: | | | | | | | |
| | Charter schools should contact their school distr | rict sponsor regardir | ng eligil | bility and distribution | of ESE | Applications funds. | | |
| 9. | Declining Enrollment (WFTE share) | | (c) | 0 | x | 1.1629% | \$ | - |
| | Sparsity Supplement (WFTE share) | | (c) | 0 | x | 1.1629% | | - |
| 11. | Discretionary Local Effort (WFTE share) | | (c) | 17,662,885 | x | 1.1629% | \$ | 205,402 |
| 12. | Proration to Funds Available (WFTE share) | | (c) | 0 | x | 1.1629% | \$ | - |
| 13. | Discretionary Lottery (WFTE share) | | (c) | 118,532 | х | 1.1629% | \$ | 1,378 |
| 14 | Class Size Reduction Funds: | | | | | | | |
| 14. | | | ., | | | | | |
| | Weighted FTE (not including Add-On) X PK - 3 337.5920 | (<u>DCD</u> 0.9839 | X X | Allocation factors 1,317.03 | _ | 427 460 | | |
| | 4-8 506.6682 | 0.9839 | x | 898.36 | = | 437,460 447,842 | | |
| | 9-12 0.0000 | 0.9839 | x | 900.53 | = | | | |
| | | 0.5005 | ~ | 500.00 | | | | |
| | Total * 844.2602 | | | Total | Class S | ize Reduction Funds | \$ | 885,302 |
| | (*Total FTE should equal total in Section 1, col | umn (4) and should | not inc | lude any additional F1 | E from | Section 1.) | | |
| 15. | Student Transportation | | | (f) | | | | |
| | Enter All UFTE Eligible Riders | 0.00 | x | 406 | = | 0 | | |
| | Enter All ESE UFTE Riders | 0.00 | x | 1,431 | = | 0 | | |
| | | | ^ | , | | · · · · · · | · . | |
| | | | | Total Stude | ent Tra | nsportation Funding: | Ş | - |
| 17. | Florida Teachers Classroom Supply Assistance Program | | (h) | 45 | x | 271.03 | \$ | 12,196 |
| 18. | Reading Allocation | | | 2.937.469 | x | 1.1629% | Ś | 34,160 |
| | Charter schools should contact their school distr | rict sponsor regardir | ng eligil | 11 | | | ¥ | |
| | | | | , | | 0 | | |
| 19. | Food Service Allocation | | (i) | | | | | |
| | | | | | | Total | \$ | 5,152,375 |
| 20. | Calculating the administrative fee: | | | | | | | |
| | C C | 250.00 | ÷ | 786.430 | = | 31.79% | | |
| | ESE %: 7% | \$ 5,152,375 | x | 31.79% | x | 2.5% | \$ | 40,948 |
| | | | | | | | | -, |
| 21 | Prior Year Funding Adjustment (FEFP Final Calc vs. 4th C | alc) | | | | | \$ | (2,325) |
| | • • • | | | | | | | (2,323) |
| 22. | Prior Year Audit Adjustment | | | | | | \$ | - |

NOTES:

(a) Additional FTE includes FTE earned through Advanced Placement, International Baccalaureate, Advanced International Certificate of Education, Industry Certified Career Education (CAPE), Early High School Graduation and the small district ESE Supplement, pursuant to s. 1011.62(1)(I-p), F.S.

(b) District allocations multiplied by percentage from item 3A.

(c) District allocations multiplied by percentage from item 3B.

(d) The Digital Classroom Allocation is provided pursuant to s. 1011.62(12), F.S., and requires that charter schools submit a digital classrooms plan to their school district for approval by the Department of Education prior to distribution of funds.

(e) School districts are required to pay for instructional materials used for the instruction of public high school students who are earning credit toward high school graduation under the dual enrollment program as provided in s. 1011.62(I)(i), F.S.

(f) Numbers entered here will be multiplied by the district level transportation funding per rider. "All Adjusted Fundable Riders" should include both basic and ESE Riders. "All Adjusted ESE Riders" should include only ESE Riders.

(g) The Federally Connected Student Supplement provides additional funding for students on federal lands that receive Section 8003 impact aide pursuant to s. 1011.62(13), F.S.

(h) Teacher Classroom Supply Assistance Program allocation pursuant to s. 1012.71, F.S., for certified teachers employed by a public school district or public charter school before September 1 of each year whose full-time or job-share responsibility is the classroom instruction of students in prekindergarten through grade 12, including full-time media specialists and certified school counselors serving students in prekindergarten through grade 12, who are funded through the FEFP.

(i) Funding based on student eligibility and meals provided, if participating in the National School Lunch Program.

(j) Consistent with s. 1002.33(20)(a), F.S., for charter schools with a population of 75% or more ESE students, the administrative fee shall be calculated based on unweighted full-time equivalent students.

| FB102 F211 District Wide-003-2 | DIS II PRINT INV | NVOICE BATCH DETAIL DICES FOR CHARTER SCHOOL | L'S | STEVENSC 03/28/2018 16:34 PAGE- 1 | | | |
|--------------------------------|--|---|----------------------------------|-----------------------------------|--|--|--|
| ENT DATE BATCH VENDOR ABB | REVATION INVOICE | INV DATE PO | TSLC C AMOUNT | TRAN NBR ST DATE N LOCAL: | | | |
| 03282018 83930 V0000103903 KIS | | | | | | | |
| SEQ RF IT | EM DESCRIPTION CHARTER SCHOOL BIL 2018 2ND SURVEY | ITEM QTY UNIT LING:KCA 1 EACH | UNIT PRICE EXT 55522.3300- 55 | 'ENSION 5522.33- | | | |
| 03282018 83930 V0000103903 KIS | | | | | | | |
| SEQ RF IT. 001 | EM DESCRIPTION CHARTER SCHOOL BIL FT-33743 & 32736 | ITEM QTY UNIT LING:KCA 1 EACH | UNIT PRICE EXT 158.2800- | 'ENSION 158.28- | | | |
| 03282018 83930 V0000103903 KIS | SIMMEE CHART J02272018 84010 | 1 002 02272018 | SP 5 451.89- | | | | |
| SEQ RF IT 001 | EM DESCRIPTION CHARTER SCHOOL BIL FT-33565,33655,337 | QTY UNIT LING:KCA 1 EACH 30,33742, | UNIT PRICE EXT 451.8900- | ENSION 451.89- | | | |
| 03282018 83930 V0000103903 KIS | | | | | | | |
| SEQ RF IT 001 | EM DESCRIPTION CHARTER SCHOOL BIL FT-33812 & 33881 | ITEM QTY UNIT LING:KCA 1 EACH | UNIT PRICE EXT 133.4200- | TENSION 133.42- | | | |
| | | | | | | | |

REQUEST 003 TOTAL 56265.92-

.

Charter Schools

.

Transportation Expenditure Report

.

October 2017 FTE-2nd Survey

School:Kissimmee Charter AcademyFacility #:0866

6 1

| Cost Per Mile | \$ 1.50 |
|-----------------------|--------------|
| Cost Per Hour | \$ 63.99 |
| School Days | 90 |
| UFTE = 1 Rider | 0.50 |
| State Revenue Per FTE | \$ 406.00 |

| UFTE | Route # | Riders | A.M. Miles | A.M. Time | P.M. Miles | P.M. Time | Mileage | Time | Daily Total | Total |
|--------|---------|--------|------------|-----------|-------------|-----------|--------------|-----------|-------------|---------------|
| 24.50 | 304.00 | 49.00 | 18.34 | 1.00 | 18.36 | 1.50 | \$ 55.05 | \$ 159.98 | \$ 215.03 | 19,352.25 |
| 7.50 | 314.00 | 15.00 | 12.37 | 1.00 | <u>ت</u> ر. | 3.5 | 18.56 | 63.99 | 82.55 | 7,429.05 |
| 23.50 | 316.00 | 47.00 | 16.44 | 1.50 | 22.30 | 1.75 | 58.11 | 207.97 | 266.08 | 23,946.98 |
| 23.50 | 317.00 | 47.00 | 21.78 | 1.50 | 16.54 | 1.50 | 57.48 | 191.97 | 249.45 | 22,450.50 |
| 32.00 | 323.00 | 64.00 | 17.10 | 1.25 | 18.76 | 1.50 | 53.79 | 175.97 | 229.76 | 20,678.63 |
| 26.50 | 337.00 | 53.00 | 15.15 | 1.00 | 18.42 | 1.25 | 50.36 | 143.98 | 194.33 | 17,489.93 |
| 0.00 | | | | | | | × | 240 | ier. | 7 4 7 |
| 0.00 | | | | | | | * | | | 36 |
| 0.00 | | | | | | | × | X | 375 | 200 |
| 0.00 | | | | | | | 5 | 32 | 1 | 読み |
| 0.00 | | | | | | | • | (3) | 20 | 3 |
| 0.00 | | | | | | | (1) | ٤ | | 141 |
| 0.00 | | | | | | | 2 | 141 | - | |
| 0.00 | | | | | | | * | | | |
| 0.00 | | | | | | | • | 500 | | |
| 137.50 | | 275.00 | 101.18 | 7.25 | 94.38 | 7.50 | \$ 293.34 | \$ 943.85 | \$ 1,237.19 | \$ 111,347.33 |

State Revenue 55,825.00

Balance Due \$ 55,522.33



School District of Osceola County 817 Bill Beck Boulevard 401 Simpson Road Kissimmee, FL 34744

FIELD TRIP INVOICE

| INVOICE DATE: | 10/20/2017 |
|---------------|------------|
| TRIP # | 32736 |

DATE OF TRIP:

: 10/2/2017

CUSTOMER: OSCEOLA CO.SCH. DST.INTRAMURAL 817 BILL BECK BLVD ATTN: LINDA DADY/RYAN ADAMS KISSIMMEE, FL 34744 CONTACT: S. SMARR PURPOSE: D/O ONLY KMCS SOCCER

PO: RYAN ADAMS

PHONE (

(40) 870-4600

_ _ _ _ _ _ _

DESTINATION: PARKWAY MIDDLE SCHOOL

---- CHARGES

MILEAGE:5@\$1.40PER MILE =\$7.00TOTAL CHARGES FOR MILESDRIVER TIME:2.00@\$23.70PER HOUR =\$47.40TOTAL CHARGES FOR TIME

.

| | \$0.00 | | | | | | \$0.00 |
|---------------------------|-----------|---------|-------|----------------|------|----------|-----------|
| | \$0.00 | | | | | | \$0.00 |
| | \$0.00 | TOTAL | DRIVE | R EXPENSE FO | DR T | THE TRIP | \$0.00 |
| PAUL O. PA-34 SEGARRA B26 | 5.00 Mile | es X | 1.40 | Mileage Rate | + | | |
| VEHICLE: 50084 | 2.00 Hou | rs X | 23.70 | Hourly Rate | + | | |
| Odometer: Beg: 178496 | 0.00 OT 1 | Hours X | 0.00 | OTHourly Rate | + | | |
| Arrive: 0 | 0.00 Wai | t Hrs X | 0.00 | Wait Hrly Rate | + | 0.00 | Emp. Exp. |
| Leave: 0 | 0.00 OTV | Wait X | 0.00 | OT Wait Hrly | = | \$54.40 | |
| End: 178501 | Hrs | | | Rate | | | |

TOTAL INVOICE:

<u>\$54.40</u>

An Equal Opportunity Agency



School District of Osceola County 817 Bill Beck Boulevard 401 Simpson Road Kissimmee, FL 34744

.

٠

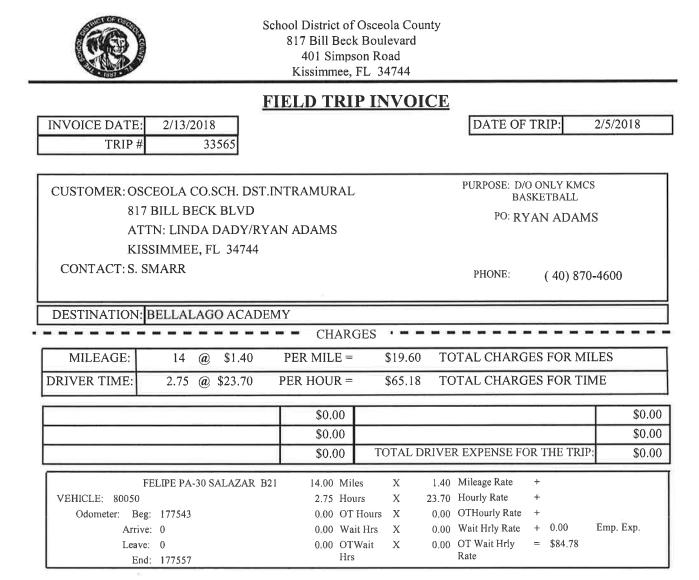
.

| | | | | FIEI | DT | RIP II | NVO | CE | | | | |
|---|----------------|------------------------------|---|-------------|--------|----------------|---------|------|-----------------------------|------------|--|-----------|
| ſ | INVOICE DATE: | 2/21/2 | 018 | | | | | | DATE OF | TR | JP. 2 | 2/12/2018 |
| t | TRIP # | | 33742 | | | | | | | | | |
| | ATT | BILL BE N: LINC SIMMEE | CO.SCH. D ECK BLVD DA DADY/ E, FL 3474 |) Ryan a | | | | | | SKE | NLY KMCS TBALL N ADAMS (40) 870- | S |
| | | | | | | | | | | | () = | |
| ī | DESTINATION: B | ELLAL | AGO ACA | DEMY | | | | | | | | |
| • | | | | - | CH | ARGES | | | | - | | |
| 8 | MILEAGE: | 29 | (a) \$1.40 | PE | r mili | E = | \$40.60 | TC | TAL CHARC | ES | FOR MII | LES |
| | DRIVER TIME: | 2.67 | @ \$23.70 | PEF | R HOUI | ર = | \$63.28 | TC | TAL CHARC | BES | FOR TIM | 1E |
| | | | | | | | | | | | | |
| | | | | | \$0.0 | | | _ | | | | \$0.00 |
| | | | | | \$0.0 | 0 | | | | | | \$0.00 |
| | | | | | \$0.0 | 00 T | OTAL D | RIVE | R EXPENSE FO | DR 1 | THE TRIP: | \$0.00 |
| | VEHICLE: 14026 | TERE | SA 210 RIOS | 5 B65 | 29,00 | Miles Hours | X X | | Mileage Rate Hourly Rate | +++ | | |
| | Odometer: Beg: | 82766 | | | | OT Hours | | | OTHourly Rate | + | | |
| | Arrive: | | | | | Wait Hrs | X | | Wait Hrly Rate | + | 0,00 | Emp. Exp. |
| | Leave: | 0 | | | 0.00 | OTWait | Х | 0.00 | OT Wait Hrly | = | \$103.88 | |
| | End: | 82795 | | | | Hrs | | | Rate | | | |

TOTAL INVOICE:

<u>\$103.88</u>

An Equal Opportunity Agency



TOTAL INVOICE:

\$84.78

An Equal Opportunity Agency



_ _ _ _ _ _ _

School District of Osceola County 817 Bill Beck Boulevard 401 Simpson Road Kissimmee, FL 34744

FIELD TRIP INVOICE

| INVOICE DATE: | 2/13/2018 |
|---------------|-----------|
| TRIP # | 33655 |

-- DATE OF TRIP:

2/9/2018

CUSTOMER: OSCEOLA CO.SCH. DST.INTRAMURAL 817 BILL BECK BLVD ATTN: LINDA DADY/RYAN ADAMS KISSIMMEE, FL 34744 CONTACT: S. SMARR

PURPOSE: KMCS BASKETBALL

PO: RYAN ADAMS

PHONE: (40) 870-4600

DESTINATION: AVANT GARDE ACADEMY OF OSCEOLA

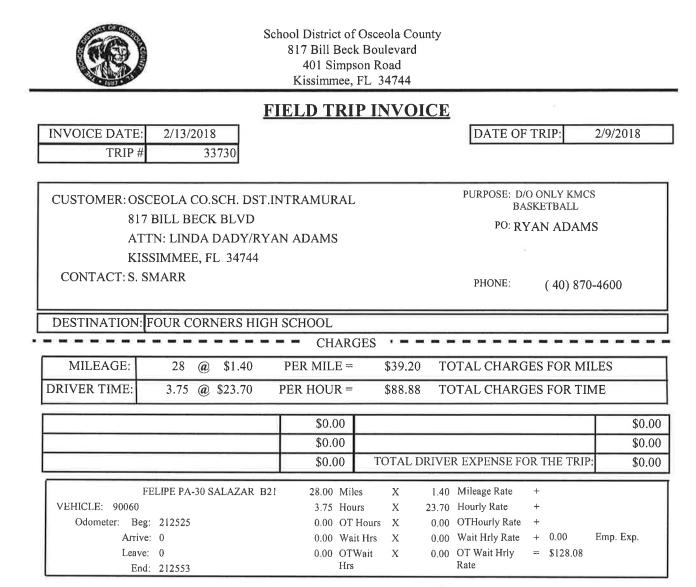
CHARGES MILEAGE: 5 @ \$1.40 PER MILE = \$7.00 TOTAL CHARGES FOR MILES **DRIVER TIME:** PER HOUR = \$47.40 TOTAL CHARGES FOR TIME 2.00 @ \$23.70

| | \$0.00 | | | | | | | \$0.00 |
|-------------------------|---------|---------|-----|-------|----------------|-----|-----------|-----------|
| | \$0.00 | | | | | | | \$0.00 |
| | \$0.00 | TO | TAI | DRIVE | R EXPENSE F | ORT | THE TRIP: | \$0.00 |
| MAJDA 216 HARAKAT SC430 | 5.00 Mi | iles | х | 1.40 | Mileage Rate | + | | |
| VEHICLE: 90033B | 2.00 Ho | ours | Х | 23.70 | Hourly Rate | + | | |
| Odometer: Beg: 209366 | 0.00 OT | [Hours | Х | 0.00 | OTHourly Rate | + | | |
| Arrive: 0 | 0.00 Wa | ait Hrs | Х | 0.00 | Wait Hrly Rate | + | 0.00 | Emp. Exp. |
| Leave: 0 | 0.00 OT | Wait | Х | 0.00 | OT Wait Hrly | = | \$54.40 | |
| End: 209371 | Hr | s | | | Rate | | | |

TOTAL INVOICE:

\$54.40

An Equal Opportunity Agency



TOTAL INVOICE:

\$128.08

An Equal Opportunity Agency



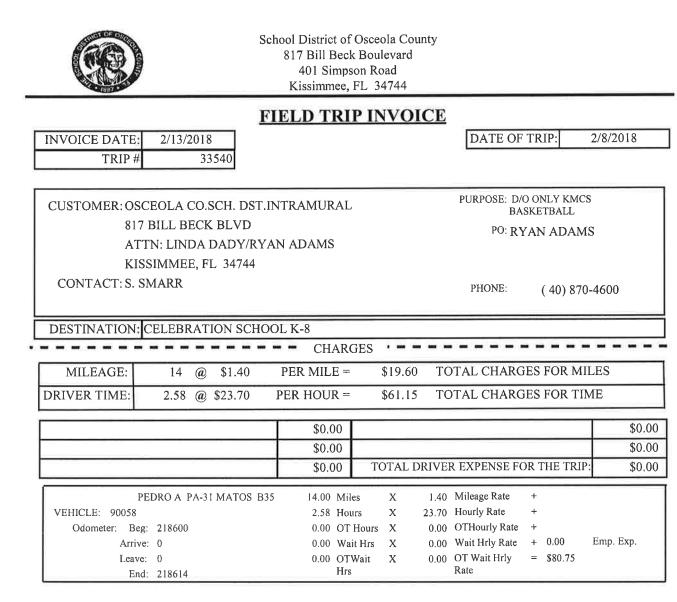
School District of Osceola County 817 Bill Beck Boulevard 401 Simpson Road Kissimmee, FL 34744

| FIELD TRIP INVOICE | | | | | | | |
|--------------------|--|---|---|---|---|--|--|
| | | | DATE OF | TRIP: | 2 | 2/12/2018 | |
| | | | | | | | |
| | | | | | | | |
| VTRAMURAI | L | | | | | | |
| N ADAMS | | | PO: R | YAN A | DAMS | 5 | |
| | | | | | | | |
| | | | PHONE: | (4(|)) 870- | 4600 | |
| ſY | | | | | | | |
| | GES - | - | | 0.10 | | | |
| PER MILE = | = \$40. | 60 TC | TAL CHARC | ES FO | R MIL | ES | |
| PER HOUR = | = \$63. | 28 TO | TAL CHARC | ES FO | R TIM | IE | |
| \$0.00 | T | | | | | \$0.00 | |
| \$0.00 | | | | | | \$0.00 | |
| \$0.00 | TOTAI | L DRIVER | R EXPENSE FO | OR THE | TRIP: | \$0.00 | |
| 29.00 Mi | iles X | 1.40 | Mileage Rate | + | | | |
| 2.67 Ho | ours X | 23.70 | Hourly Rate | + | | | |
| | | | | + | | | |
| 0.00 Wc | ait Hrs X | 0.00 | Wait Hrly Rate | + 0.0 | 0 | Emp. Exp. | |
| 0.00 OT | | | OT Wait Hrly | = \$10 | 03.88 | imp imp. | |
| 1 | VTRAMURA N ADAMS N ADAMS PER MILE = PER HOUR = \$0.00 \$0.00 \$0.00 \$0.00 \$0.00 \$0.00 \$0.00 | VTRAMURAL N ADAMS VTRAMURAL N ADAMS VER MILE = \$40. PER MILE = \$40. PER HOUR = \$63. \$0.00 \$0.00 \$0.00 \$0.00 \$0.00 TOTAI 29.00 Miles X 2.67 Hours X 0.00 OT Hours X | VTRAMURAL N ADAMS PER MILE = \$40.60 TC PER HOUR = \$63.28 TC \$0.000 | DATE OFVTRAMURALPURPOSE: D/ BAN ADAMSPO: RPHONE:PHONE:YPHONE:PER MILE =\$40.60PER HOUR =\$63.28\$0.00TOTAL CHARC\$0.00S0.00\$0.00TOTAL DRIVER EXPENSE FOR29.00 MilesX1.40 Mileage Rate2.67 HoursX29.00 OT HoursX0.00 OT HoursX0.00 OT HoursX0.00 OT HoursX0.00 OT HoursX0.00 OT HoursX | DATE OF TRIP: PURPOSE: D/O ONLY BASKETBA PO: RYAN A PO: RYAN A PHONE: (40 PHONE: (40 PER MILE = \$40.60 TOTAL CHARGES FO PER HOUR = \$63.28 TOTAL CHARGES FO PER HOUR = \$63.28 TOTAL CHARGES FO \$0.00 | DATE OF TRIP: 2 VTRAMURAL PURPOSE: D/O ONLY KMCS BASKETBALL PO: RYAN ADAMS PO: RYAN ADAMS PHONE: (40) 870- IY (40) 870- IY IY CHARGES IN ADAMS PER MILE = \$40.60 Y IN ADARGES PER MILE = \$40.60 Y IN ADARGES Y IN ADARGES PER MILE = \$40.60 Y IN ADARGES Y IN ADARGE | |

TOTAL INVOICE:

\$103.88

An Equal Opportunity Agency



TOTAL INVOICE:

\$80.75

An Equal Opportunity Agency



MILEAGE:

School District of Osceola County 817 Bill Beck Boulevard 401 Simpson Road Kissimmee, FL 34744

FIELD TRIP INVOICE

INVOICE DATE: 3/6/2018 TRIP # 33812 DATE OF TRIP: 2/27/2018

CUSTOMER: OSCEOLA CO.SCH. DST.INTRAMURAL 817 BILL BECK BLVD ATTN: RYAN ADAMS/TERESA HAUPT KISSIMMEE, FL 34744 CONTACT: S. SMARR

PURPOSE: D/O ONLY KMCS FLG FOOTBA

PO: RYAN ADAMS

PHONE: (40) 870-4600

DESTINATION: AUSTIN TINDALL PARK

-

CHARGES

. TOTAL CHARGES FOR MILES \$15.40

11 a) \$1.40 PER MILE = DRIVER TIME: TOTAL CHARGES FOR TIME 2.33 @ \$23.70 PER HOUR = \$55.22

| | \$0.00 | | | | | | | \$0.00 |
|----------------------------|---------|---------|------|-------|----------------|------|-----------|---------|
| | \$0.00 | | | | | | | \$0.00 |
| | \$0.00 | TC | DTAL | DRIVE | R EXPENSE FO | DR 1 | THE TRIP: | \$0.00 |
| KIMBERLY 200 STINARD SC475 | 11,00 M | iles | х | 1.40 | Mileage Rate | + | | |
| VEHICLE: 90051 | 2.33 Ho | ours | Х | 23.70 | Hourly Rate | + | | |
| Odometer: Beg: 212010 | 0.00 07 | Г Hours | Х | 0.00 | OTHourly Rate | + | | |
| Arrive: 0 | 0.00 W | ait Hrs | Х | 0.00 | Wait Hrly Rate | + | 0.00 | Emp Exp |
| Leave: 0 | 0.00 07 | ΓWait | Х | 0.00 | OT Wait Hrly | = | \$70.62 | |
| End: 212021 | Hr | S | | | Rate | | | |

TOTAL INVOICE:

<u>\$70.62</u>

An Equal Opportunity Agency



MILEAGE:

DRIVER TIME:

School District of Osceola County 817 Bill Beck Boulevard 401 Simpson Road Kissimmee, FL 34744

FIELD TRIP INVOICE

| INVOICE DATE: | 3/7/2018 |
|---------------|----------|
| TRIP # | 33881 |

DATE OF TRIP:

3/2/2018

-

-

CUSTOMER: OSCEOLA CO.SCH. DST.INTRAMURAL 817 BILL BECK BLVD ATTN: RYAN ADAMS/TERESA HAUPT KISSIMMEE, FL 34744 CONTACT: S. SMARR

\$1.40

PURPOSE: D/O ONLY KMCS FLG FOOTBA PO: RYAN ADAMS

PHONE: (40) 870-4600

DESTINATION: AUSTIN TINDALL PARK

11

a

2.00 @ \$23.70

CHARGES

\$15.40

\$47.40

TOTAL CHARGES FOR MILES TOTAL CHARGES FOR TIME

| | \$0.00 | | | | | | | \$0.00 |
|--------------------------|---------|----------|------|-------|----------------|------|----------|---------|
| | \$0.00 | | | | | | | \$0.00 |
| | \$0.00 | TC |)TAL | DRIVE | R EXPENSE FO | DR T | THE TRIP | \$0.00 |
| CARMEN PA-20 VELEZ SC411 | 11.00 M | iles | х | 1.40 | Mileage Rate | + | | |
| VEHICLE: 16001 | 2,00 Ho | ours | Х | 23.70 | Hourly Rate | + | | |
| Odometer: Beg: 69790 | 0.00 07 | T Hours | Х | 0.00 | OTHourly Rate | + | | |
| Arrive: 0 | 0.00 W | 'ait Hrs | Х | 0.00 | Wait Hrly Rate | + | 0.00 | Emp Exp |
| Leave: 0 | 0.00 OT | TWait | Х | 0.00 | OT Wait Hrly | = | \$62.80 | |
| End: 69801 | Hr | ſS | | | Rate | | | |

PER MILE =

PER HOUR =

TOTAL INVOICE:

\$62.80

An Equal Opportunity Agency

INVOICE BATCH DETAIL

STEVENSC 03/29/2018 13.22 PACE

.

| | PRINT INVOICES FO | OR CHARTER SCHOOL | 'S STEVE | NSC 03/29/2018 13:2 | 2 PAGE- 1 |
|---|--|--------------------|----------------|---------------------|-------------|
| ENT DATE BATCH VENDOR ABBREVATION | | | TSLC C AMOUNT | TRAN NBR ST DA | TE N LOCAL: |
| 03292018 83931 V0000103903 KISSIMMEE CHAP | | | SP 5 2417.40- | - | |
| SEQ RF TIEM 1 | DESCRIPTION BEST AND BRIGHT DED BENEFITS DED | QTY UNIT 1 EACH | UNIT PRICE EXT | rension 2417.40- | |
| | | REQUEST 003 | TOTAL 2417.40- | - | |
| | | | | | |
| | | | | | |
| | | | | | |
| | | | | | |
| | | | | | |
| | | | | | |
| | | | | | |
| | | | | | |
| | | | | | |
| | | | | | |
| | | | | | |
| | | | | | |